Bible Lesson - Day 5 - Handouts and Directions



**Key Truth** – God's creation was completed on Day 6 when he created all of the animals, including the dinosaurs, and created man in the image of God for whom all of creation exists.

Our daily Bible lesson is planned to introduce God as creator of the universe and highlight His attributes of creativity, trustworthiness, and love for His entire creation, especially us!

The enclosed Bible Glasses will be used each day. The children will be instructed to "put on their Bible glasses" when we are searching God's words in the Bible to determine what is true. They may wear them the entire lesson or take them on and off as they prefer.

Also, we suggest you keep a Bible available so the children may look up the Bible verses we display. The memory verses are from the English Standard Version (ESV), the remainder of the verses are from several different versions of the Bible (ESV, NIV, etc.) and were picked for ease of understanding. Encourage them to look up the Bible verses on their own so they understand these are God's words, not the teachers.

Additionally, the daily "What Now" questions (SEE PAGE 3) are designed to be discussed right after the Bible lesson, while things are fresh in the children's minds. If that timing doesn't work, use them at mealtimes or another time during the day.

We consider it a privilege to work with your children. Thank you!

Needed Supplies in kit –

For Dino Questions

- a. Die to roll for points
- b. Optional pencil and paper to record answers to questions
- c. Optional Bible glasses from Day 1
- d. Optional A Bible to look up verses

For Dino Bingo

- a. One set of dinosaur game cards
- b. Handout with dinosaur descriptions
- c. Bible glasses from Day 1
- d. Optional a Bible to look up verses
- e. Checkers, coins, or pencils to mark bingo card

## IF YOU DID NOT REGISTER IN TIE TO GET A KIT

Needed supplies

For Dino Questions


- a. Die to roll for point
- b. Optional pencil and paper to record answers to questions
- c. Optional Bible to look up verses


For Dino Bingo


Scroll down. You will find the Leviathan/Behemoth Coloring sheet and the dinosaur descriptions and game cards that can be printed and cut out.


Day 5: Dino Drawing Coloring Page (Primary, Pre-Primary, Toddler)















Day S: Dino Bingo pattern: Card 1 (Junior, Primary)

DINO BINGO - DINO

Copyright ID 2011 Assessment Copyrgennieson guarted to purchaser only

Day 5: Dino Bingo pattern: Card 2 (Junior, Primary)






		CA:
-101		
	A CA	Con-
	and the second s	

Day 5: Dino Bingo pattern: Card 4 (Junior, Primary)


Copyright 8/2011 Asswers in Coneut. Copy permission granted to purchaser only.

DINO BINGO • DINO BINGO	DINO BINGO - DINO BINGO	• DINO BINGO • DINO BINGO	• DINO BINGO • DINO BINGO
	111	-723	
A Contraction of the second se		S	مریک میں
		CAL	
R	Contraction of the second seco		



Day 5: Dino Bingo pattern: Card 6 (Junior, Primary)

Day 5: Dino Bingo pattern: Card 5 (Junior, Primary)



 $\mathbf{D}$ 

DINO BINGO • DINO BINGO 20

Day S: Dino Bingo pattern: Card 8 (Junior, Primary)

Day 5: Dino Bingo pattern: Card 7 (Junior, Primary)

Copyright ID 2011

DINO BINGO • DINO BINGO	DINO BINGO · DINO BINGO	DINO BINGO · DINO BINGO	• DINO BINGO • DINO BINGO
1723			
	مرجوني مرجوني		A CAR
			111
		A Contraction	Y.
DINO BINGO • DINO BINGO •	DINO BINGO • DINO BINGO •	DINO BINGO • DINO BINGO •	DINO BINGO • DINO BINGO
~?	-101	A	-

10

10

Copyright ID 2011 Assessment in Censult. Copy permission granted to purchaser only

166

Day S: Dino Bingo pattern: Card 10 (Junior, Primary)

Day S: Dino Bingo pattern: Card 9 (Junios Primary)

Copyright III 2411 Answer

Copyright ID 2003